
Dream Jobs: Getting Started As A Travel Photographer

Have you ever dreamed of turning your passion for travel and photography into a fulfilling career? Becoming a travel photographer is a rewarding and adventurous path that allows you to explore the world, capture its beauty, and share your vision with others.

Embarking on this journey requires careful planning, hard work, and a deep-rooted passion for both photography and travel. This comprehensive guide will equip you with the essential steps to kick-start your dream career as a travel photographer.



Dream Jobs: Getting Started as a Travel Photographer

by Lawrence E. McPhail

★★★★ 4.4 out of 5
Language : English

File size : 2840 KB

Text-to-Speech : Enabled

Screen Reader : Supported

Enhanced typesetting : Enabled

Word Wise : Enabled

Print length : 37 pages

Lending : Enabled



1. Master the Art of Photography

The foundation of travel photography lies in mastering the technical and artistic aspects of photography. This includes understanding camera

settings, composition techniques, lighting principles, and post-processing skills.

Invest in quality photography equipment, such as a DSLR or mirrorless camera, and a versatile lens kit. Enroll in workshops or online courses to enhance your photography skills and learn from experienced professionals. Practice regularly and experiment with different styles to refine your eye and develop your unique aesthetic.

2. Embark on Travel Adventures

Experience is the greatest teacher in travel photography. Immerse yourself in diverse cultures, explore hidden gems, and capture the essence of destinations across the globe. Each journey will broaden your perspectives, expand your portfolio, and fuel your creativity.

Research potential destinations thoroughly, plan your itineraries meticulously, and be ready to embrace spontaneity. Engage with locals, learn about their stories, and seek opportunities to showcase their lives and traditions through your lens.

3. Build a Strong Portfolio

Your portfolio is your calling card in the travel photography industry. Curate a collection of your best work that showcases your skills, versatility, and unique style. Include a mix of landscapes, portraits, street scenes, and cultural moments.

Optimize your portfolio for both online and offline presentation. Create a website or social media platform to showcase your work, and print high-quality portfolio books for potential clients. Seek feedback from other

photographers, mentors, and industry experts to refine your portfolio and elevate your craft.

4. Connect with the Industry

Networking is crucial for building relationships and gaining recognition in the travel photography community. Attend industry events, workshops, and exhibitions to connect with editors, travel writers, and other photographers.

Join photography organizations and online forums to stay abreast of industry trends, participate in discussions, and showcase your work. Reach out to potential clients through email, social media, and personal s.

5. Market Your Services

Once you have established a solid foundation, it's time to market your services and attract potential clients. Define your target audience, identify their needs, and tailor your marketing efforts accordingly.

Utilize a range of marketing channels, including social media marketing, email marketing, and content marketing. Create a strong online presence, engage with potential clients, and demonstrate the value of your photography.

6. Build a Sustainable Business

Building a successful travel photography business requires careful planning and financial literacy. Determine your rates, expenses, and revenue streams. Consider various business models, such as freelance work, stock photography, or workshops and tours.

Establish a strong brand identity, create a business plan, and seek professional guidance from accountants or business advisors to ensure the long-term sustainability of your business.

7. Embrace Continuous Growth

The travel photography industry is constantly evolving. Stay ahead of the curve by embracing continuous learning and personal growth. Attend workshops and conferences, read industry publications, and experiment with new technologies and techniques.

Be adaptable, diversify your skills, and seek opportunities to collaborate with other professionals. By不断 investing in your growth, you can maintain your competitive edge and ensure continued success in your dream career.

Becoming a travel photographer is a journey filled with adventure, creativity, and the opportunity to make a meaningful impact on the world. By following the steps outlined in this guide, you can turn your passion into a fulfilling career and capture the beauty of the world through your lens.

Remember, success in travel photography requires a combination of technical proficiency, artistic vision, travel experiences, networking, marketing savvy, business acumen, and a relentless pursuit of growth. Embrace the challenges, stay true to your vision, and never stop exploring the world with your camera in hand.

Dream Jobs: Getting Started as a Travel Photographer


by Lawrence E. McPhail

★★★★ 4.4 out of 5

Language : English

File size : 2840 KB

Text-to-Speech : Enabled




Screen Reader : Supported
Enhanced typesetting : Enabled
Word Wise : Enabled
Print length : 37 pages
Lending : Enabled





The Real Blueprint to Short-Term Rental Success

Are you ready to create a thriving short-term rental business? If so, then you need The Real Blueprint to Short-Term Rental Success. This comprehensive...



Midas Touch: The Astrology Of Wealth

Are you ready to tap into the cosmic forces that govern wealth and prosperity? In the captivating new book, "Midas Touch: The Astrology of Wealth," renowned...